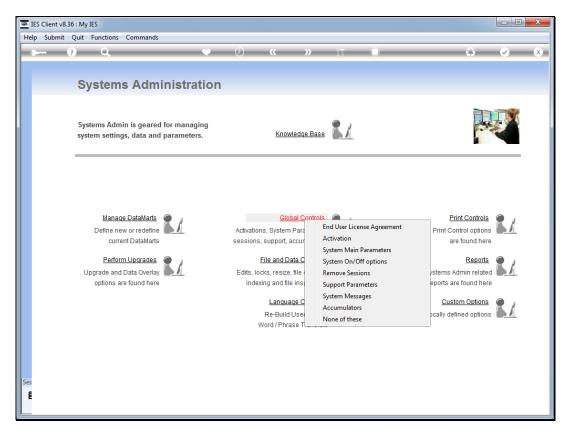
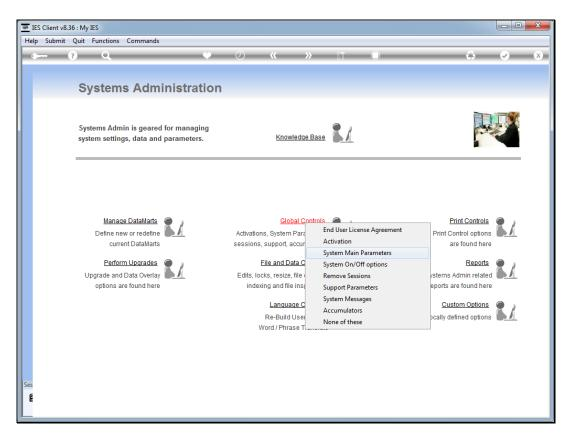


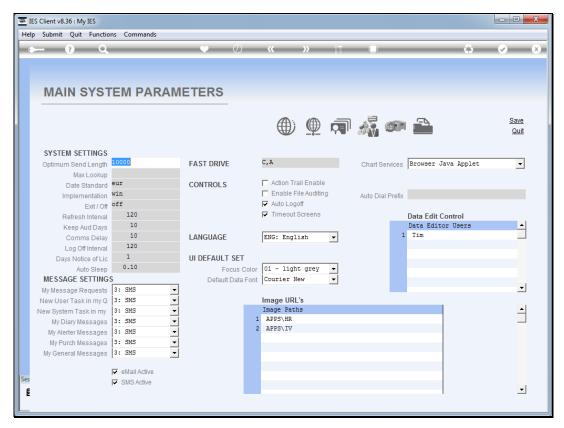
Slide 1 Slide notes: To understand when we need to operate the Alerter Dispatcher on a dedicated basis, we visit the system Main Parameters, at Systems Administration.



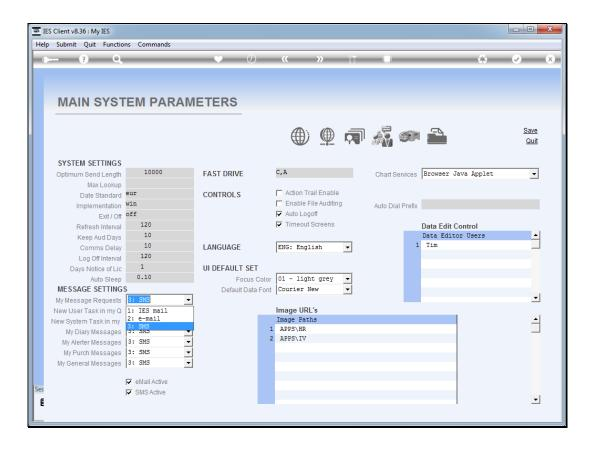
Slide 2 Slide notes:



Slide 3 Slide notes:

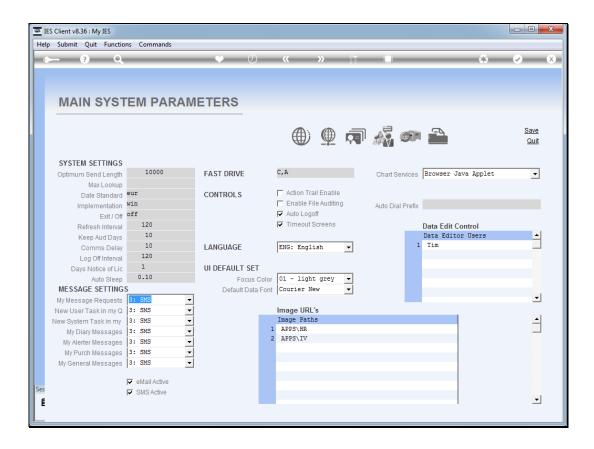


Slide 4
Slide notes: Our system Message Settings that we choose will determine whether we need to use Alerter Dispatcher.



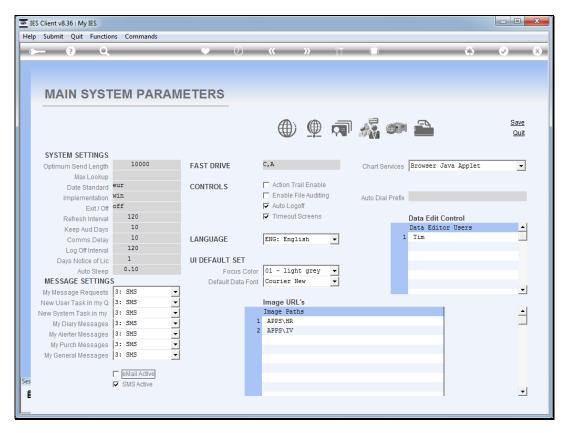
## Slide 5

Slide notes: Each of the Message options include the 3 Alerter dispatch methods, i.e. IES mail, e-mail and SMS. If we always use only IES mail, then we do not need to operate Alerter Dispatcher. However, if we allow use of e-mail or SMS or both, then we need the Alerter Dispatcher.

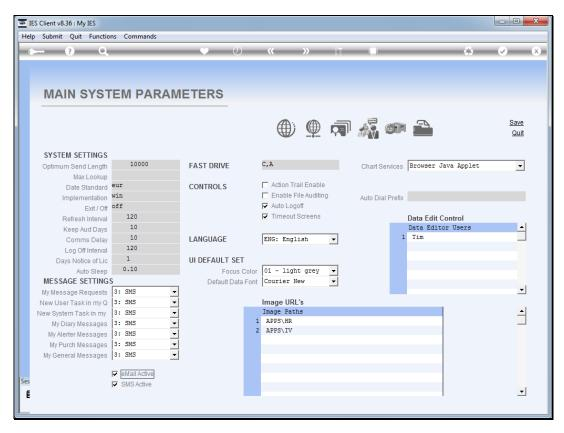


## Slide 6

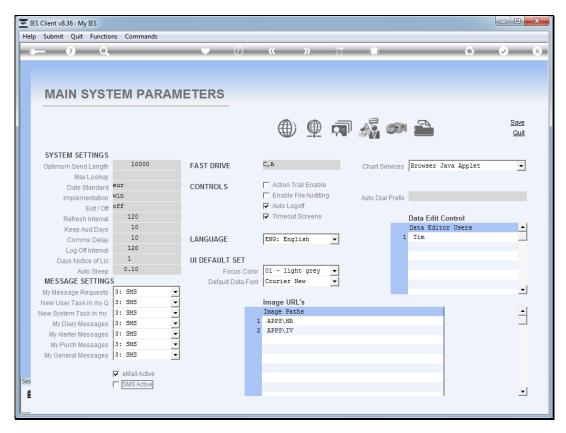
Slide notes: The message settings are moderated by the 2 options for e-mail and SMS, and whether they are enabled or not. If either are enabled, then we need Alerter Dispatcher, otherwise the system will deliver messages by e-mail and / or SMS to Dispatcher, but if the Dispatcher is not active, then the messages can never reach their destination.



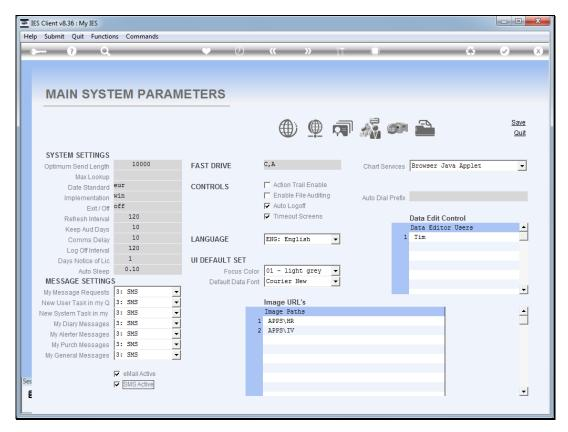
Slide 7 Slide notes:



Slide 8 Slide notes:



Slide 9 Slide notes:



Slide 10
Slide notes: It is possible to use only e-mail or only SMS, or both, but if either are to be used, then Alerter Dispatcher is required to run.